

2021 Annual General Meeting

Level 43 152-158 St Georges Terrace Perth,Western Australia







Items of Business

- 1. Financial Statements & Reports
- 2. Resolution 1 Adoption of the Renumeration Report
- 3. Resolution 2 Re-election of Director Jose Ezequiel Varela Martins
- 4. Resolution 3 Financial Assistance

Formal Business

02



Resolution 1: Adoption of the Remuneration Report

Resolution 1	For	Against	Open ¹	Abstain
Adoption of Remuneration Report	10,123,899	0	1,048,059	9,600
(Non-Binding)	90.62%	0.00%	9.38%	N/A

"That for the purpose of section 250R(2) of the Corporations Act and for all other purposes, the Remuneration Report set out in the Company's Annual Report for the financial year ended 30 June 2021 be adopted."

Note:

1. Open votes in favour of the Chairman will be voted in favour of the resolution.

Formal Business

03



Resolution 2: Re-election of Director

Resolution 2	For	Against	Open ¹	Abstain
Re-election of Mr Jose Ezequiel Varela Martins	10,306,416	0	1,048,059	0
	90.77%	0.00%	9.23%	N/A

"That for the purpose of Rule 6.1 of the Constitution and for all other purposes, José Ezequiel Varela Martins, being a Director who retires by rotation, and being eligible, is re-elected as a Director."



Mr José Martins

José Martins is a Non-Executive Director and Member of the Audit and Risk Committee and Remuneration and Nominations Committees and brings over 25 years' experience in the financial management of public and private companies. José is the former CFO of ASX listed Ausdrill Ltd and Macmahon Holdings Ltd. José is the current CFO of Alliance Mining Commodities.

During the past three years he has also served as a director of the following listed companies: Nil.

Note: 1. Open votes in favour of the Chairman will be voted in favour of the resolution.

Formal Business

04



Resolution 3: Financial Assistance

Resolution 3	For	Against	Open ¹	Abstain
Financial Assistance	10,283,916	3,125	1,057,434	10,000
	90.65%	0.03%	9.32%	N/A

That for the purposes of section 260B(2) of the Corporations Act 2001 (Cth), approval is given for the financial assistance to be provided by Connect Engineering Pty Ltd ACN 003 282 371 and Connect Infrastructure Pty Ltd ACN 121 223 096 to the company in connection with the Acquisition as described in the Explanatory Memorandum accompanying the Notice of Annual General Meeting.

Formal Business

05



Managing Director's Presentation

2021 Annual General Meeting 26 November 2021











Our Company

About Genus	
Corporate Overview	12

Part 1: FY2021 Results

Highlights	14
Financials	16

Part 2: The Future

Growth Strategy	.20
Strategy Updates	21
Order Book & Pipeline	24
Outlook	25





GenusPlus Group (ASX:GNP) is an end-to-end services provider for essential power and telecommunications infrastructure.

We provide an integrated service delivered through key complementary businesses to our clients in the resources, power, utilities and communications sectors across Australia.

Built on a bedrock of three generations of accumulated family expertise, today the GenusPlus Group is a leading ASX-listed provider of critical infrastructure services to a blue-chip client base.

About Genus

National Footprint. Regional Expertise.

2021 AGM | Investor presentation



Expertise at every stage

At Genus, we maximise the life and profitability of our clients' assets by delivering reliable, schedule driven and cost-effective services at every stage.

We provide asset support solutions encompassing asset management and upgrades; shutdowns; general maintenance; operational support, services and decommissioning.



DECOMMISSIONING

Capabilities

2021 AGM | Investor presentation

09

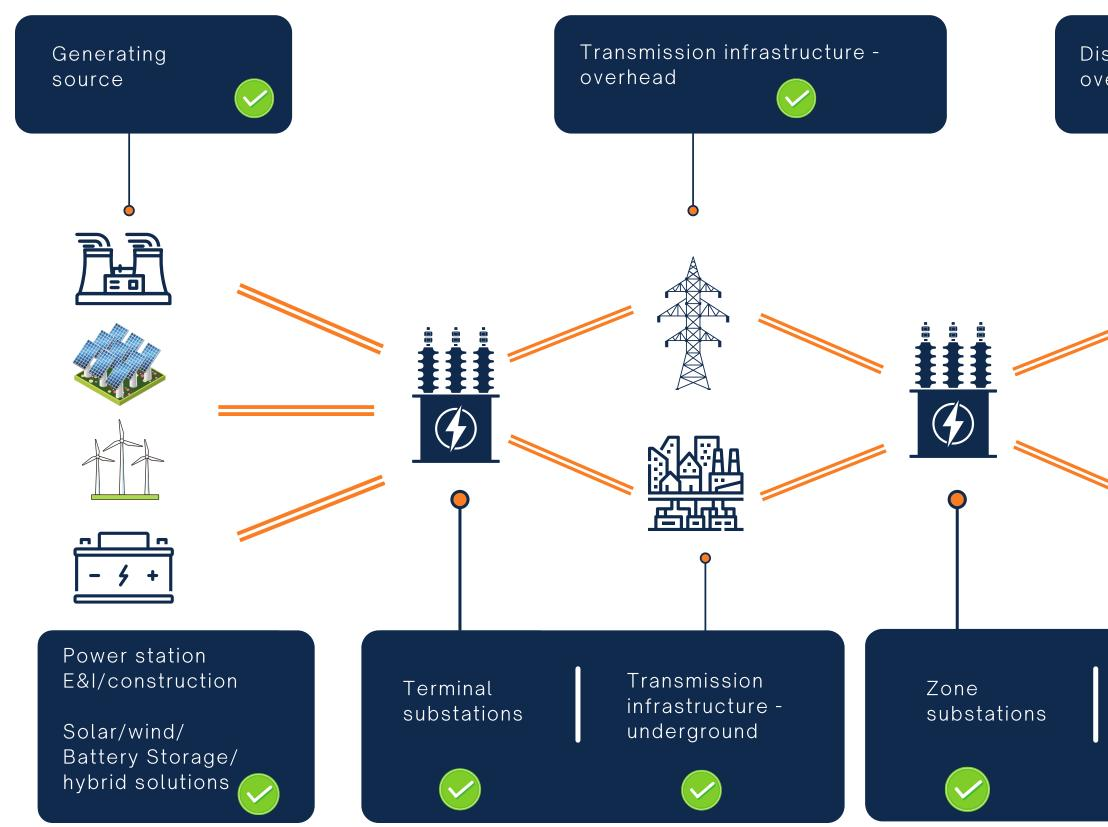
SHUTDOWNS & MAINTENANCE





From the generating source to connection, we tick every box.

Power infrastructure capabilities



Capabilities

Distribution infrastructure overhead Distribution Primary infrastructure customer underground connection


2021 AGM | Investor presentation





End-to-end Communications capability

Communications infrastructure capabilities

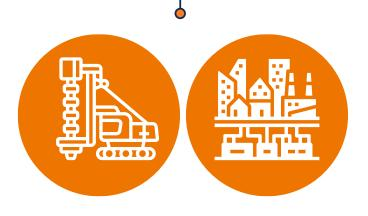


- Complete network designs
- Line route selection & optimisation
- Experienced field delivery capability
- Field services from planning & design through to construction & maintenance









- Direct ploughing & optic fibre installation
- Directional drilling
- Trenching
- Cable hauling & cable jointing
- Pit & pipe installation
- Asset installation





- Field services covering site acquisition, engineering & and design (SAED), construction & install
- Extending mobile construction capability to grow into mobile blackspots, 5G and beyond



Capabilities



- Dedicated Workforce **Operations Centre and** field management platform (WFM)
- Data analytics toolsets
- Virtual assessment, technician mobility apps
- Proprietary app connecting to customers



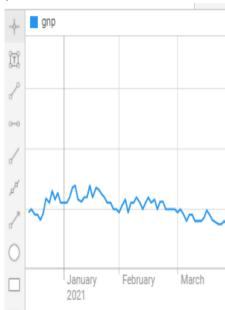




Corporate Overview

Share Price (as at 25 Nov 2021)	A\$/sh	\$1.35
Number of Shares	Μ	155.6
Market Cap	A\$M	\$210
Cash (30 June 2021)	A\$M	\$34.2
Debt (30 June 2021)	A\$M	\$15.5
Dividend FY21	Cents/share	1.8c

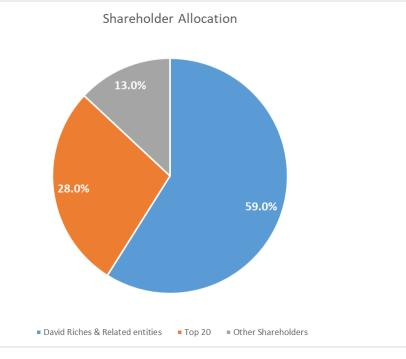
Share Price Chart since ASX listing



Shareholders (as at 25 November 2021)



Simon High	Non-Executive Chairman
David Riches	Managing Director / Founder
José Martins	Non-Executive Director
Paul Gavazzi	Non-Executive Director



Corporate

October

September

November



August



Part 1

FY2021 Results Highlights | Financials

// soilmec



Operational & Financial Highlights



- Awarded Kangaroo Hill D&C Project from Rio Tinto
- Significant progress made on FMG Pilbara Transmission Project
- Key construction contracts with Rio Tinto (Hamersley Iron), Fortescue (Iron Bridge) •
- Electrical & Instrumentation works awarded for Kwinana Waste-to-Energy Project
- Expected recurring works (Western Power, Ergon, Horizon Power, Telstra) continue to provide ongoing revenue
- Revenue of \$318 million up 87% on PCP of \$170 million
- Normalised EBITDA of \$32.4 million up 66% on PCP of \$19.6 million
- Normalised NPAT of \$17.3 million up 70% on PCP of \$10.2 million
- Normalised Return on Capital (ROCE) of 43%
- Cash balance of \$34.2 million •
- Prospectus forecasts achieved after allowing for start up and initial integration costs of expansion into QLD, NSW and the Renewables division.



- Successfully acquired Connect Infrastructure (NSW)
- Acquired key contracts, IP, IT systems, plant & equipment of Tandem Corp Pty Ltd



- Increased footprint in NSW & QLD
- Expanded capacity with investment into renewable sector

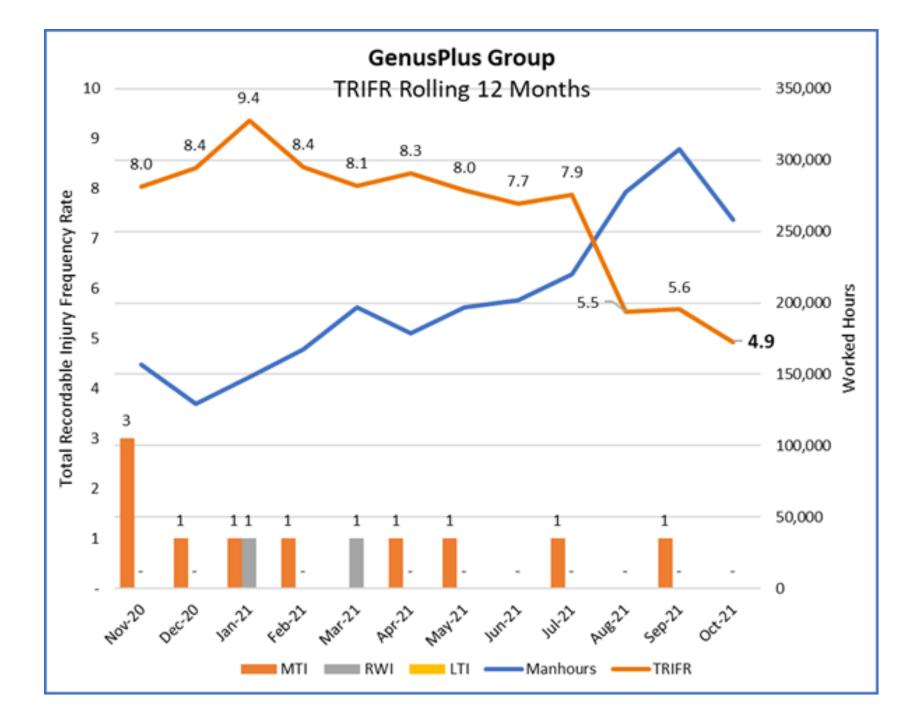


SHEQ

- Increased monitoring of welfare & communication with workforce due to COVID
- LTIFR at 31 October 2021 was zero
- TRIFR at 31 October 2021 was 4.9

People

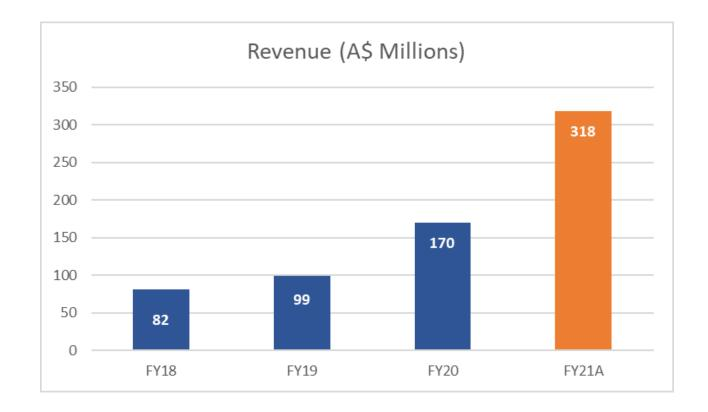
- Headcount currently 916 increased from 752 at 30 June 2021
- 40 Trainees & Apprentices Nationally
- Graduate & vacation student program
 progressing, with 24 engaged across the Group
- Key shareholder in indigenous corporation Maali
 Group currently supplying indigenous
 apprentices and trainees to the Genus group and
 the wider industry

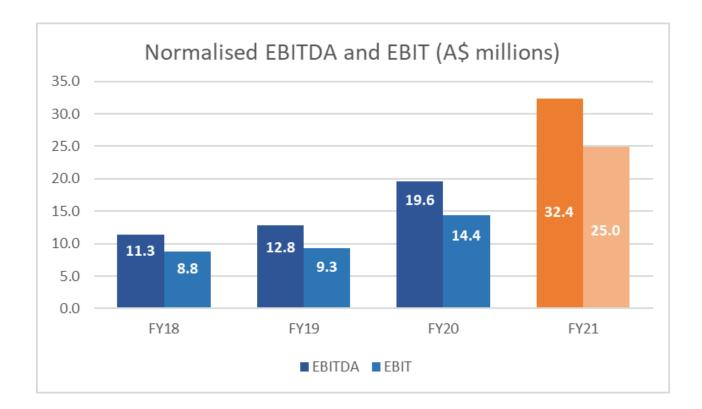


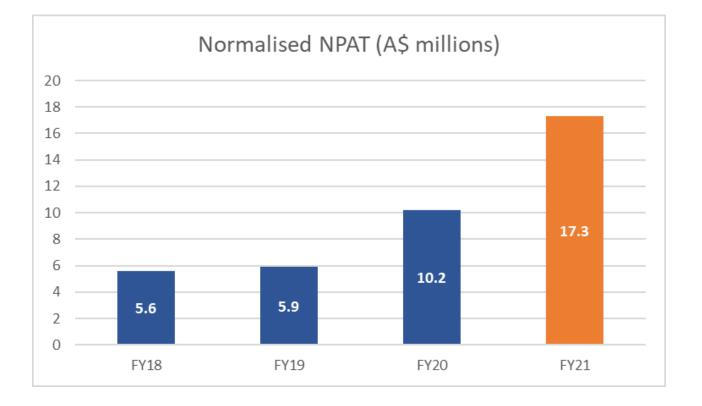
SHEQ

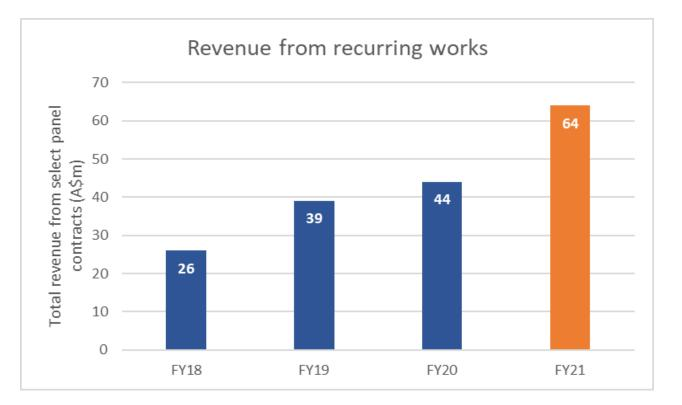


Historical Performance









Financials

2021 AGM | Investor presentation



FY2021 Financial Overview

- Record full year revenue of \$318 million up 87% compared to PCP
- Normalised EBITDA \$32.4 million up 66% on PCP
- Normalised NPAT of \$17.3 million up 70% on PCP
- Dividend declared of 1.8 cents per share fully franked with a record date of 6 October 2021 and payment date of 28 October 2021
- Results are in line with Prospectus

	2020	2021
Statement of Profit or Loss	A\$M	A\$M
Revenue	170.0	318.2
Normalised EBITDA ²	19.6	32.4
Depreciation and amortisation expenses	(5.3)	(7.4)
Normalised EBIT ²	14.3	25.0
Normalisations	0.8	(5.1)
IPO costs	-	(2.7)
ECM Claim costs	(0.6)	(2.2)
Director/employee share issue costs expensed	-	(0.7)
Other (redundancy, acquisition costs)	(0.1)	-
Mark to Market investments	1.5	0.5
EBIT	15.1	19.9
Interest	(0.7)	(0.7)
Profit before tax	14.5	19.2
Income tax expense	(3.8)	(5.8)
Statutory NPAT	10.7	13.3
Normalised NPAT ²	10.2	17.3

1. EBITDA/EBIT are non-IFRS measures that are unaudited but derived from auditor reviewed FY21 Financial Statements. These measures are presented to provide further insight into GenusPlus Group's performance.

Financials

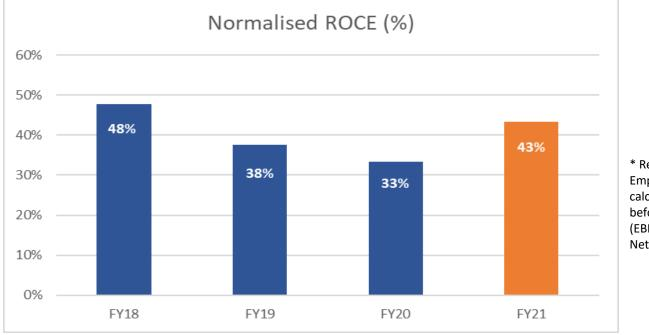
2. FY 2021 Normalised EBITDA / EBIT / NPAT excluding Listing costs of \$2.7 million, ECM Claim costs of \$2.2 million, Director & employee share issue costs of \$0.7 million and Mark to market revaluation increase of investment of (\$0.5) million. FY 2020 Normalised EBITDA / EBIT / NPAT excludes ECM claim costs of \$0.6 million, redundancy & acquisition costs of \$0.1 million, Mark to market revaluation increase of investment of (\$1.5) million and includes (\$0.5) million listing costs.

2021 AGM | Investor presentation



Financial Overview

	2020	2021
Consolidated Statement of Financial Position	A\$	A\$
Cash and cash equivalents	39.8	34.2
Lease liabilities	(6.4)	(13.0)
Financial liabilities	(3.0)	(6.8)
Net Cash	30.4	14.3
Property, plant and equipment	15.8	15.8
Right-of-use assets	6.9	13.6
Financial assets	0.9	1.5
Tax liabilities	(1.0)	0.3
Prepaid revenue	(26.7)	(7.8)
Working capital	15.2	14.6
Net Tangible Assets	41.5	52.2
Intangible assets	1.6	5.5
Net Assets	43.2	57.7



* Return on Capital Employed (ROCE) is calculated as Earning before Interest & Tax (EBIT) divided by closing Net Assets.

STATEMENT OF FINANCIAL POSITION

- liabilities).
- were performed.

CASHFLOW

• Cash balance strong at \$34.2 million with net cash of \$18.7 million (excluding right of use asset lease

 Prepaid revenue reduced by \$18.9 million during the period as the works relating to the prepayments

Strong FY21 normalised ROCE of 43%

 Capital expenditure has been higher than expected due to acquisition on the East Coast and other expansion opportunities. Extra capacity has been brought on to the balance sheet. Normalised cash inflow from operations \$26.4m

(normalised for IPO costs, ECM Claims and reduction in prepaid revenue received pre-30 June 2020).



Part 2

The Future

Pipeline & Outlook | Growth Strategy



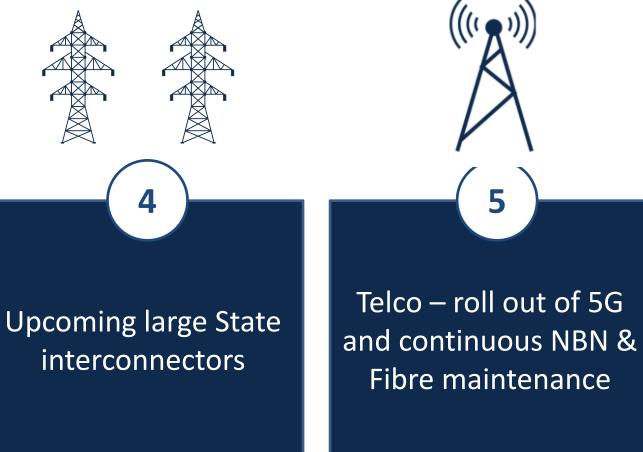




Growth Strategy & Market Drivers

- Continuing expansion into east coast markets leveraging strategic acquisitions in Qld & NSW
- Capitalise on regional investment in energyintensive assets; creating demand for upgraded or new transmission infrastructure

- Leverage strong interconnector investment capability set



Surge of investment into Renewables which require connection to the grid

Rising population and electricity demand driving growth in networks

2

Ageing distribution network infrastructure requiring continuous maintenance spend

3

Market Drivers

through Genus' increasing East Coast footprint &

• Renewable generation project pipeline -

geographic diversity of regionally-based assets requires significant network investment



Strategy Update – Power

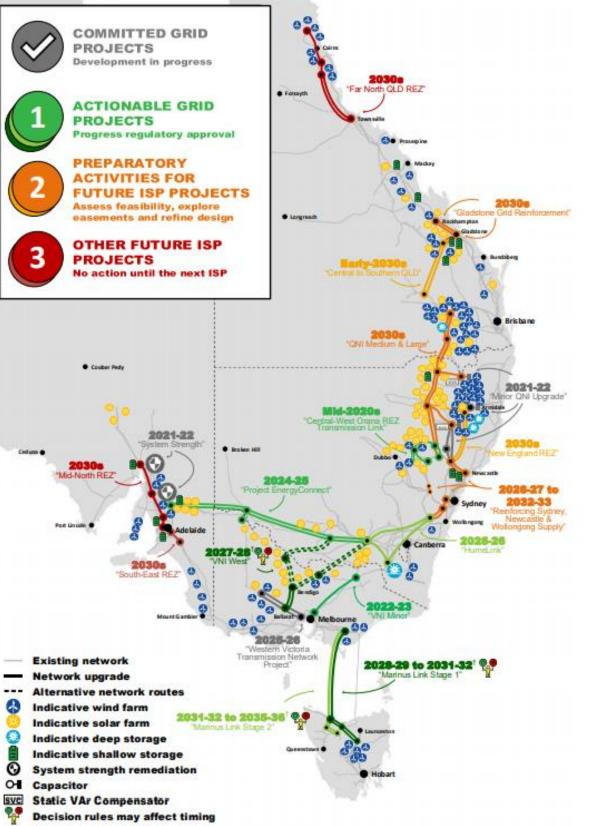
- Leverage off recent acquisitions which established footprint for Genus in NSW and QLD
- Grow capacity and market share of service work to establish critical mass in these areas
- Win large scale projects in the East Coast through leveraging critical mass
- Maintain significant skilled workforce servicing blue-chip client base
- Long term contracts for major network owners
- Further opportunistic M&A to establish footprint in new regions and leverage Genus' expertise

Network Expansions

Source: AEMO Integrated System Plan 2020

Strategy

21



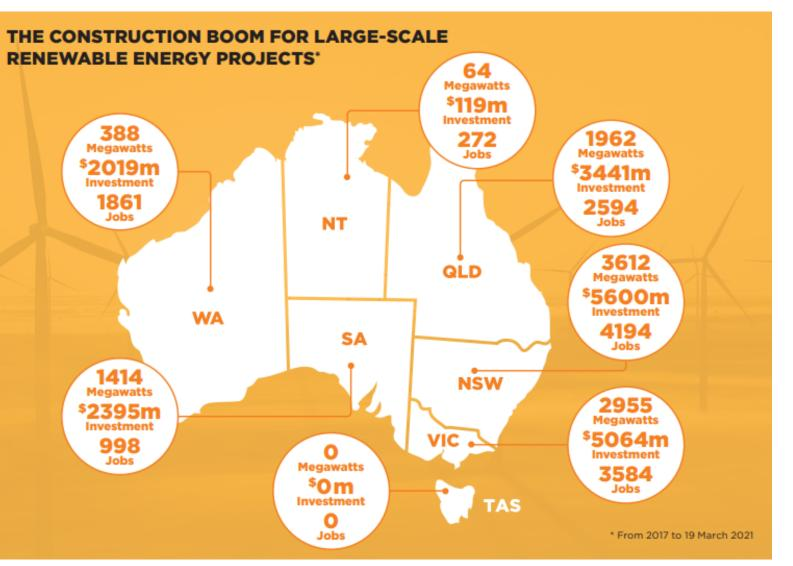
+ The timing of these actionable projects is dependent on decision rules.

All dates are indicative, and on a financial year basis. For example, 2023-24 represents the financial year ending June 2024.



Strategy Update – Renewables

- Leverage off significant historical experience with:
 - Yandin Wind Farm
 - Warradarge Wind Farm
 - Moorabool Wind Farm
 - Kwinana Waste-to-Energy Project
- Leverage competitive advantage in having expertise to connect renewables into the grid (limited parties have the required expertise and credentials to work on the grid)
- Leverage expertise and relationships into remote communities
- Maintaining safe contractual risk profile by partnering with expert suppliers, consultants and subcontractors in the space
- Explore Build-Own-Operate opportunities for renewable / hybrid assets and generate long term consistent earnings



Strategy

22

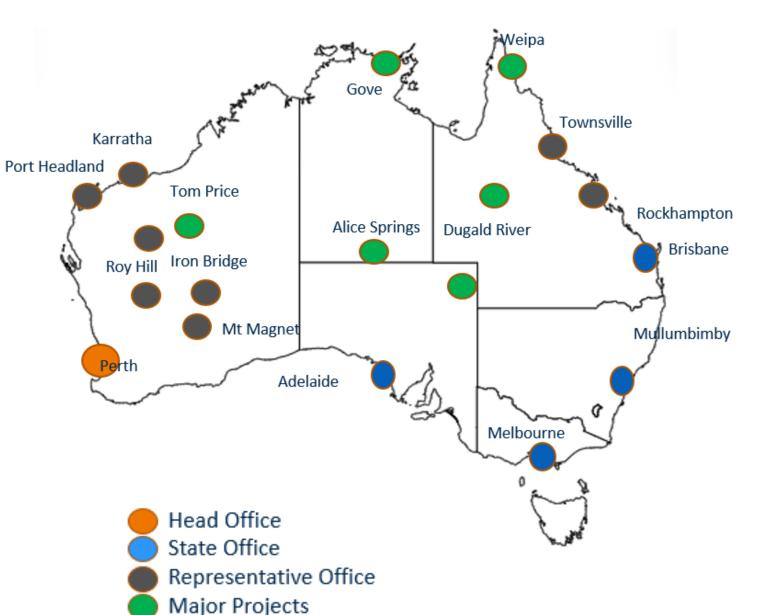
Market spend of ~\$20B

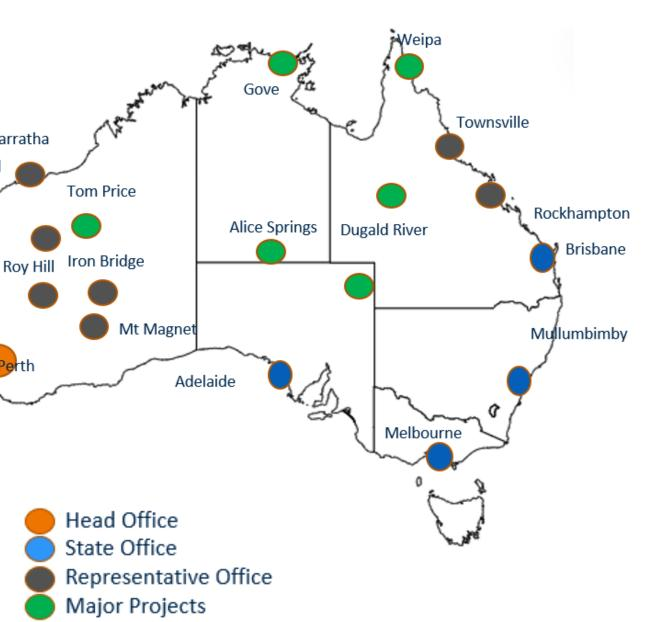
Source: Clean Energy Council, "Clean Energy Australia" Report 2021



Strategy Update – Communications

- Completed acquisition of Tandem helps provide critical mass to the Genus Comms platform
- Build and strengthen Telstra relationship
- Focus on integration of Tandem into Genus' existing comms business
- Leverage off acquisition to further establish footprint for Genus in NSW, QLD, VIC, TAS, SA and NT
- Enter into NBN O&M contracts and future 5G market





Strategy

23



Orderbook & Pipeline

- Strong orderbook over FY2022 and FY2023.
- Together with the pipeline, budget and opportunity leads represent circa \$2 billion. •
- Significant Contract Awards since end of the year:
 - > \$50 million Kwinana Battery Energy Storage System
 - > \$16 million Shoalwater Bay Australia-Singapore Military Training Initiative (ASMTI) contract in Queensland

Outlook

- The traction of the expansion of the business on the east coast has seen some project delays because of Covid-19 this financial year to date, although as the industries we participate in are considered "essential services", we do not expect to be materially impacted over the full financial year.
- We have seen some impact from shortages of labour resource in electrical trades in our substation division which has been factored into our forecast.
- Continue to consider bolt-on acquisitions in strategic locations. ٠
- Genus is rebranding and restructuring some of its divisions to make better use of the "Genus" name, branding and logo. This will simplify the offering to clients and enable better cross-selling of the Group's services.

Orderbook & Pipeline



Important Notice

Disclaimer

This presentation has been prepared by GenusPlus Group Ltd (**Genus** or the **Company**). It contains general background information about the Company's activities current as at the date of this presentation. It is information given in summary form and does not purport to be complete. The content should be read in conjunction with the companies periodic and continuous disclosure announcements lodged with the Australian Securities Exchange which are available at <u>www.asx.com.au</u> and also available on the company's website at <u>www.genusplusgroup.com.au</u>.

No Offer

This presentation and any oral presentation accompanying it is not (and nothing in it should be construed as) an offer, invitation, solicitation or recommendation with respect to the subscription for, or recommendation to purchase, hold or sell of any security in any jurisdiction, and neither this document nor anything in it shall form the basis for any contract or commitment. The presentation is not intended to be relied upon as advice to investors or potential investors and does not take into account the investment objectives, financial situation or needs of any particular investor. These should be considered, with or without professional advice, when deciding if an investment is appropriate.

The Company has prepared this presentation based on information available to them, including information derived from publicly available sources that has not been independently verified. No representation or warranty, express or implied, is made as to the fairness, accuracy, completeness, correctness or reliability of the information, opinions or conclusions expressed in this presentation.

Any statements or assumptions in this presentation as to future matters may prove to be incorrect and differences may be material. To the maximum extent permitted by law, none of the Company, their directors, employees or agents, nor any other person accepts any liability, including, without limitation, any liability arising from fault or negligence on the part of any of them or any other person, for any loss arising from the use of this presentation or its contents or otherwise arising in connection with it.

Forward Looking Statements

Certain statements contained in this presentation, including information as to the future financial or operating performance of the Company and its projects, are forward looking statements. Such forward looking statements: a) are necessarily based upon a number of estimates and assumptions that, while considered reasonable by the Company, are inherently subject to significant technical, business, economic, competitive, political and social uncertainties and contingencies; b) involve known and unknown risks and uncertainties that could cause actual events or results to differ materially from estimated or anticipated events or results reflected in such forward looking statements; and c) may include, among other things, statements regarding estimates and assumptions in respect of prices, costs, results and capital expenditure, and are or may be based on assumptions and estimates related to future technical, economic, market, political, social and other conditions. The Company disclaims any intent or obligation to publicly update any forward looking statements, whether as a result of new information, future events or results or otherwise.

The words "believe", "expect", "anticipate", "indicate", "contemplate", "target", "plan", "intends", "continue", "budget", "estimate", "may", "will", "schedule" and similar expressions identify forward looking statements. All forward looking statements contained in this presentation are qualified by the foregoing cautionary statements. Recipients are cautioned that forward looking statements are not guarantees of future performance and accordingly recipients are cautioned not to put undue reliance on forward looking statements due to the inherent uncertainty therein.